MY VISIT TO

THE REGNIER FAMILY





Visual Schedule Instructions

I am going to learn, grow, and play at Wonderscope today! There are a few things I need to do to plan my visit.

- 1) I can print this document, it will be my guide. Using this document, I can decided what to see, do, and learn on my visit.
- 2) I can cut out the **orientation flashcards** on page 3 and bring them with me on our visit. These will help me communicate what I want and need while on our visit.
- 3) I can cut out the **exhibit flashcards** on pages 4-5 to show what things I want to see and do in the museum.
- 4) I can glue the cards onto my visual schedule pages on pages 6-8.
- 5) I can bring my visual schedule, orientation flashcards, and a pencil with me to the museum. When I see a picture from my visual schedule, I can mark it off with a check mark!

What is a Visual Schedule?

It is a guide that has pictures and descriptions. I can use it as a scavenger hunt.



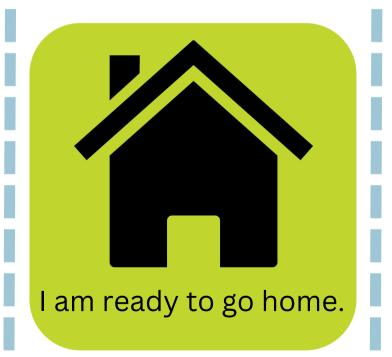


























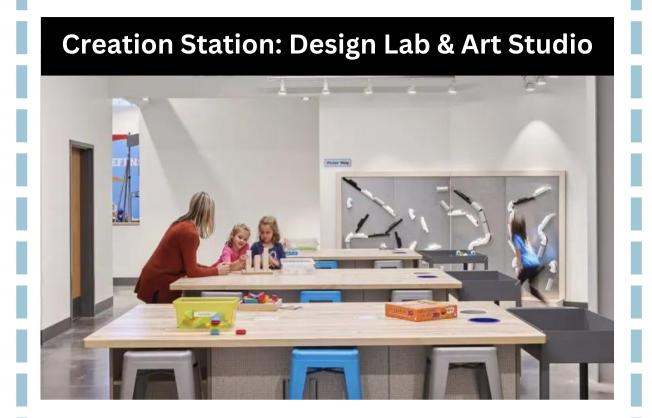


















| This is what I want to see or do: (Glue picture flashcards below) | Completed! |
|---|------------|
| | |
| | |
| | |
| | |
| | |
| | |
| | |
| | |

| This is what I want to see or do: (Glue picture flashcards below) | Completed! |
|---|------------|
| | |
| | |
| | |
| | |
| | |
| | |
| | |
| | |

| This is what I want to see or do: (Glue picture flashcards below) | Completed! |
|---|------------|
| | |
| | |
| | |
| | |
| | |
| | |
| | |
| | |